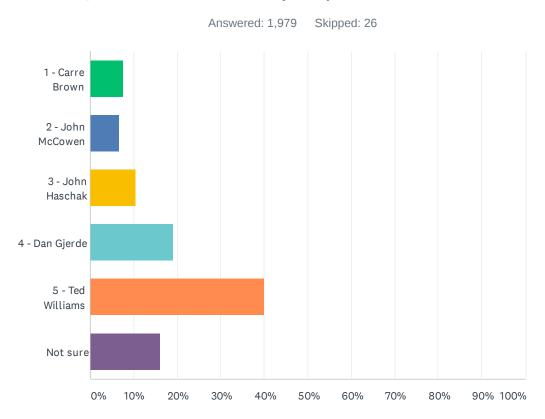
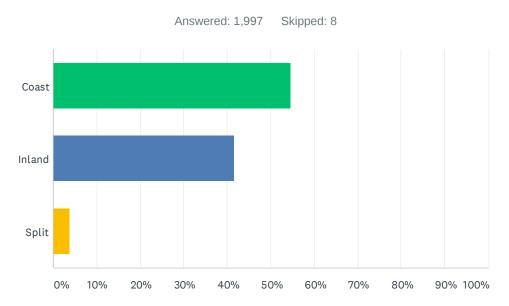
Q1 Mendocino County Supervisorial District



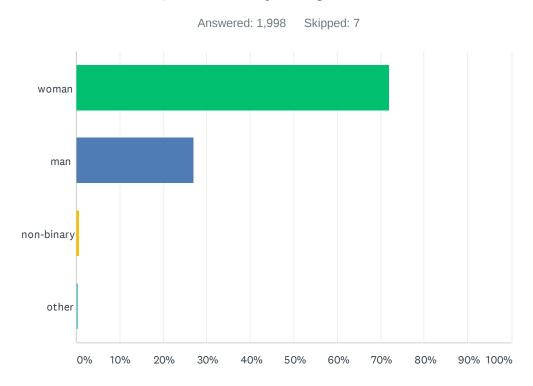
ANSWER CHOICES	RESPONSES	
1 - Carre Brown	7.53%	149
2 - John McCowen	6.72%	133
3 - John Haschak	10.56%	209
4 - Dan Gjerde	19.05%	377
5 - Ted Williams	39.97%	791
Not sure	16.17%	320
TOTAL		1,979

Q2 Inland or coast? (daily association for school, work, shopping)



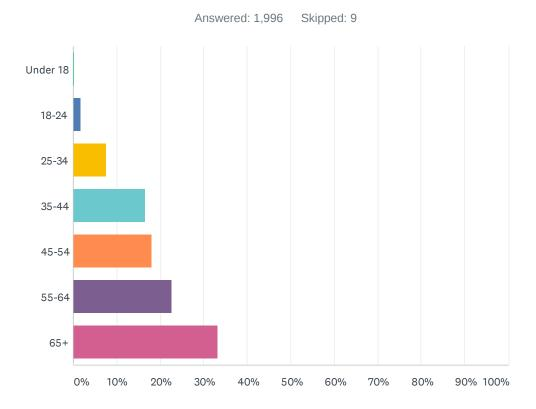
ANSWER CHOICES	RESPONSES	
Coast	54.53%	1,089
Inland	41.66%	832
Split	3.81%	76
TOTAL		1,997

Q3 What is your gender?



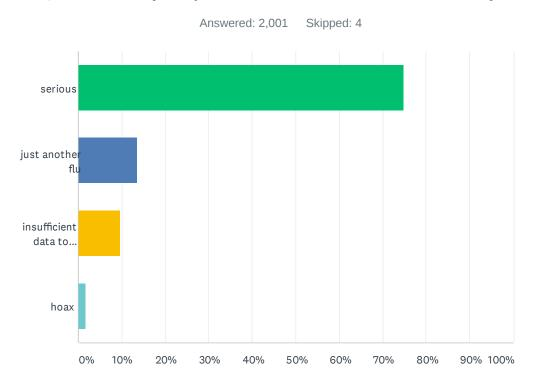
ANSWER CHOICES	RESPONSES	
woman	72.02%	1,439
man	26.98%	539
non-binary	0.65%	13
other	0.35%	7
TOTAL		1,998

Q4 Age



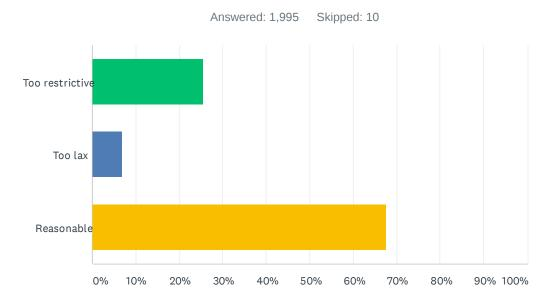
ANSWER CHOICES	RESPONSES
Under 18	0.20% 4
18-24	1.65% 33
25-34	7.52% 150
35-44	16.58% 331
45-54	18.04% 360
55-64	22.70% 453
65+	33.32% 665
TOTAL	1,996

Q5 How do you perceive the COVID-19 severity?



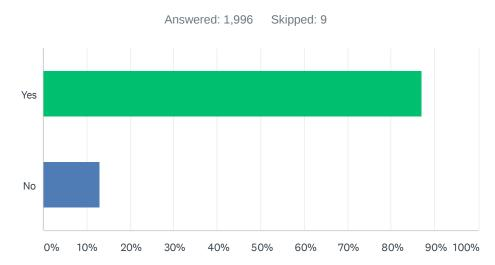
ANSWER CHOICES	RESPONSES	
serious	74.96%	1,500
just another flu	13.69%	274
insufficient data to determine	9.60%	192
hoax	1.75%	35
TOTAL		2,001

Q6 County's response?



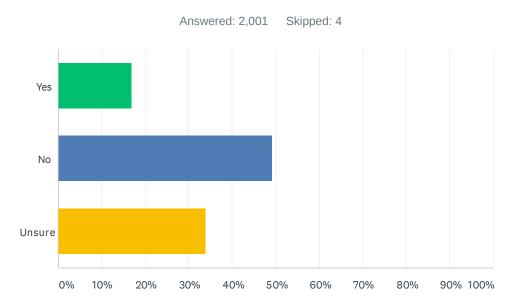
ANSWER CHOICES	RESPONSES	
Too restrictive	25.46%	508
Too lax	6.87%	137
Reasonable	67.67%	1,350
TOTAL		1,995

Q7 Facial coverings are a tool to mitigate spread of infection and can enable more rapid reopening of the economy. Do you support wearing a covering when in close proximity to others (in public)?



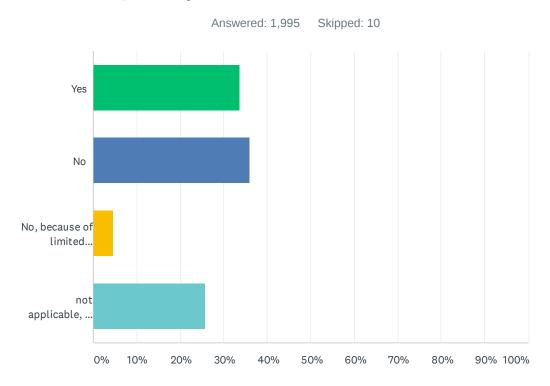
ANSWER CHOICES	RESPONSES	
Yes	87.02%	1,737
No	12.98%	259
TOTAL		1,996

Q8 Do you anticipate life returning to normal by the new year?



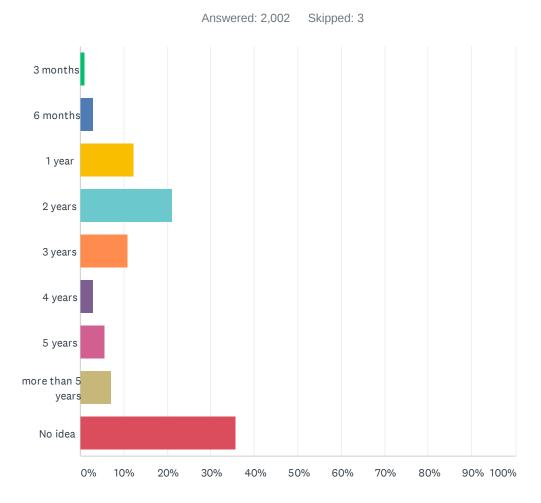
ANSWER CHOICES	RESPONSES	
Yes	16.94%	339
No	49.23%	985
Unsure	33.83%	677
TOTAL	2,0	001

Q9 Are you able to work from home?



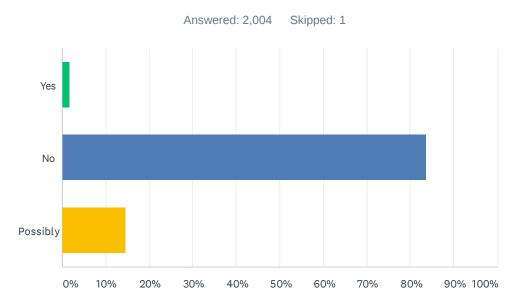
ANSWER CHOICES	RESPONSES	
Yes	33.73%	673
No	36.04%	719
No, because of limited Internet availability	4.56%	91
not applicable, not employed	25.66%	512
TOTAL		1,995

Q10 When will the local economy recover?



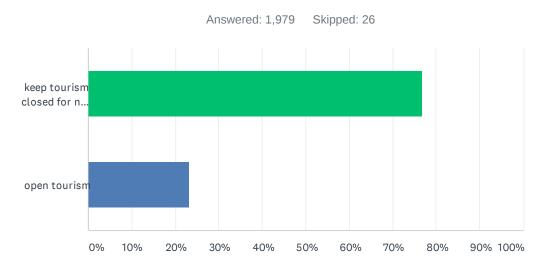
ANSWER CHOICES	RESPONSES	
3 months	1.10%	22
6 months	2.95%	59
1 year	12.44%	249
2 years	21.23%	425
3 years	10.84%	217
4 years	2.85%	57
5 years	5.59%	112
more than 5 years	7.19%	144
No idea	35.81%	717
TOTAL		2,002

Q11 Will you relocate due to COVID-19?



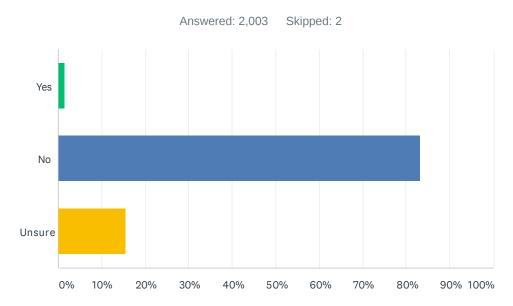
ANSWER CHOICES	RESPONSES	
Yes	1.65%	33
No	83.78%	1,679
Possibly	14.57%	292
TOTAL		2,004

Q12 Tourism supplies a customer base necessary to support many county businesses. Visitors could infect residents and trigger regressing to a more restrictive and longer period of sheltering. The decision about tourism is not within the authority of the Supervisors (or even the county, at present). Nonetheless, I'd like to understand your preference.



ANSWER CHOICES	RESPONSES	
keep tourism closed for now (to protect health or business)	76.71%	1,518
open tourism	23.29%	461
TOTAL		1,979

Q13 Have you experienced a COVID-19 infection?

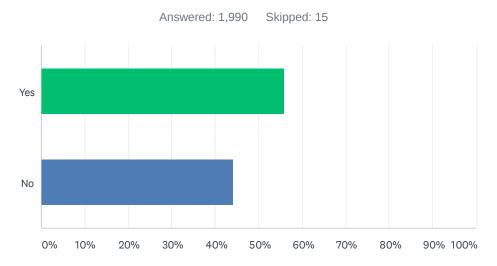


ANSWER CHOICES	RESPONSES	
Yes	1.40%	28
No	83.18%	1,666
Unsure	15.43%	309
TOTAL		2,003

Q14 How many deaths in the United States do you believe are attributable to COVID-19?

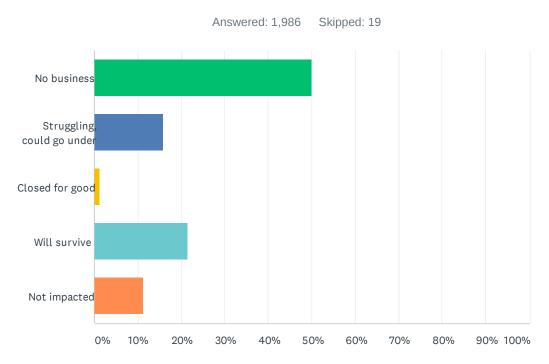
Answered: 1,739 Skipped: 266

Q15 Are you prepared for the approaching Public Safety Power Shutoff? (two week supply of nonperishable food, water, medicine, essentials)



ANSWER CHOICES	RESPONSES	
Yes	55.88%	1,112
No	44.12%	878
TOTAL		1,990

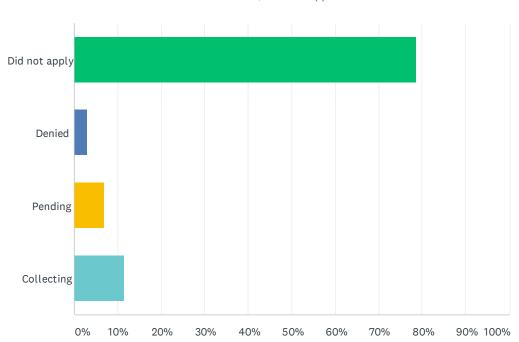
Q16 Do you operate a business? Impact?



ANSWER CHOICES	RESPONSES
No business	50.05% 994
Struggling, could go under	15.91% 310
Closed for good	1.26%
Will survive	21.45% 426
Not impacted	11.33% 229
TOTAL	1,986

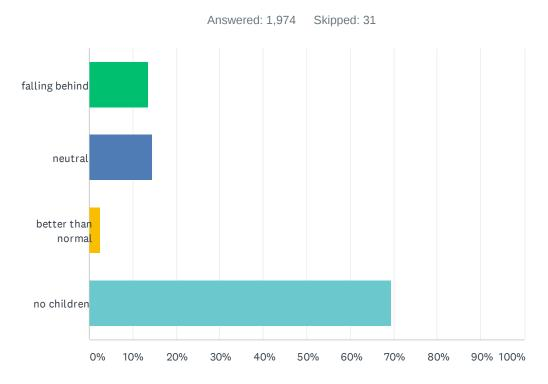
Q17 Unemployment?





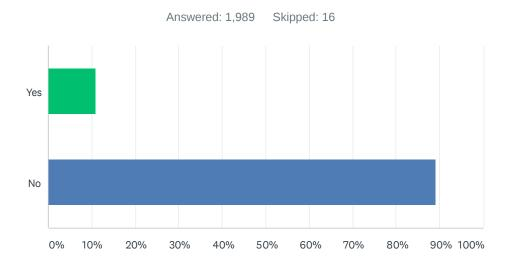
ANSWER CHOICES	RESPONSES	
Did not apply	78.70%	1,552
Denied	2.99%	59
Pending	6.90%	136
Collecting	11.41%	225
TOTAL		1,972

Q18 If you have school aged children, is modified education working?



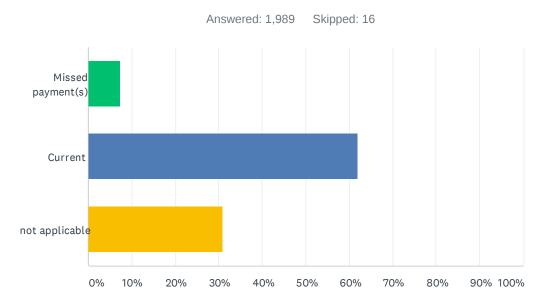
ANSWER CHOICES	RESPONSES	
falling behind	13.58%	268
neutral	14.34%	283
better than normal	2.58%	51
no children	69.50%	1,372
TOTAL		1,974

Q19 Since Shelter-in-Place started, at any time did you ever eat less than you felt you should because there wasn't enough money for food?



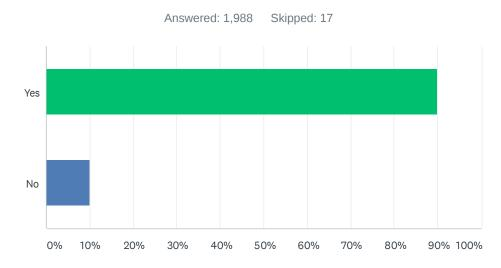
ANSWER CHOICES	RESPONSES	
Yes	10.96%	218
No	89.04%	1,771
TOTAL		1,989

Q20 Residential rent/mortgage during COVID-19?



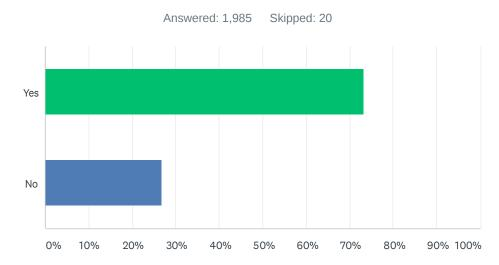
ANSWER CHOICES	RESPONSES	
Missed payment(s)	7.24%	144
Current	61.89%	1,231
not applicable	30.87%	614
TOTAL		1,989

Q21 Do you understand current health orders?



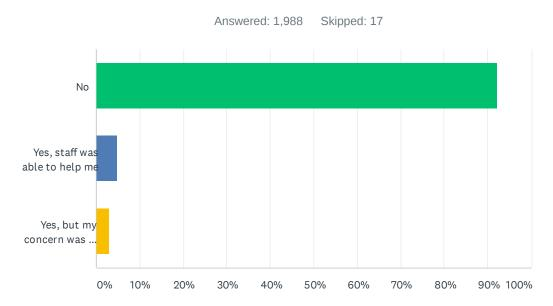
ANSWER CHOICES	RESPONSES	
Yes	89.89%	1,787
No	10.11%	201
TOTAL		1,988

Q22 Have you fully read public health orders?



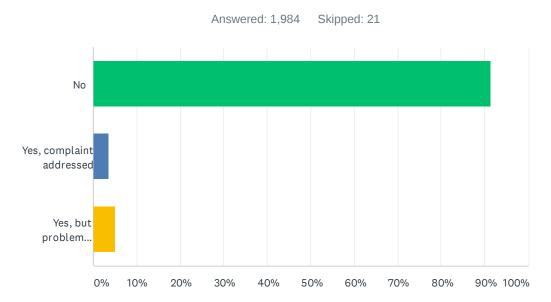
ANSWER CHOICES	RESPONSES	
Yes	73.15%	1,452
No	26.85%	533
TOTAL		1,985

Q23 Have you contacted the County's Emergency Operations Center?



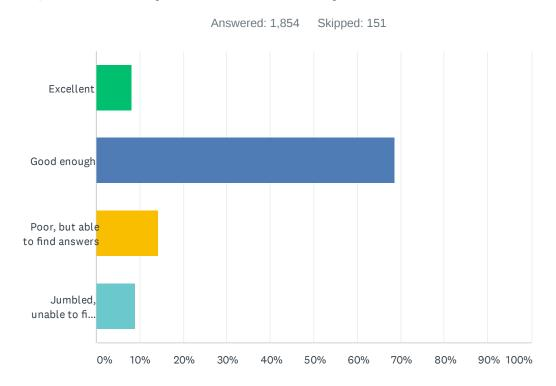
ANSWER CHOICES	RESPONSES	
No	92.25% 1	.,834
Yes, staff was able to help me	4.78%	95
Yes, but my concern was not resolved	2.97%	59
TOTAL	1	.,988

Q24 Have you raised any specific complaints to Code Enforcement?



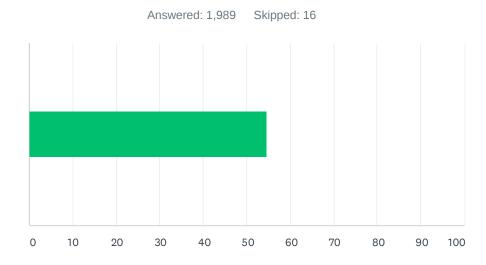
ANSWER CHOICES	RESPONSES	
No	91.43%	1,814
Yes, complaint addressed	3.48%	69
Yes, but problem persists	5.09%	101
TOTAL		1,984

Q25 How do you find the County's COVID-19 website?



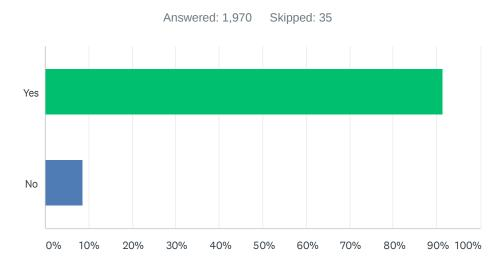
ANSWER CHOICES	RESPONSES	
Excellent	8.09%	150
Good enough	68.72%	1,274
Poor, but able to find answers	14.24%	264
Jumbled, unable to find answers	8.95%	166
TOTAL		1,854

Q26 How stressed are you about COVID-19 and shelter-in-place?



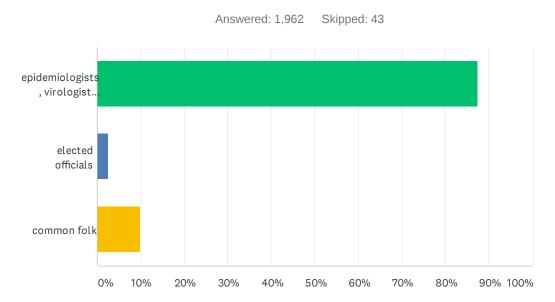
ANSWER CHOICES	AVERAGE NUMBER	TOTAL NUMBER	RESPONSES
	55	108,701	1,989
Total Respondents: 1,989			

Q27 Perspectives on COVID-19 response differ greatly between our neighbors, creating opportunity for division and hostility. Can I count on you to assist in promoting tolerance for varied opinions?



ANSWER CHOICES	RESPONSES	
Yes	91.42%	1,801
No	8.58%	169
TOTAL		1,970

Q28 Who is more credible and trustworthy for steering public health?



ANSWER CHOICES	RESPONSES
epidemiologists, virologists, immunologists	87.51% 1,717
elected officials	2.60% 51
common folk	9.89% 194
TOTAL	1,962