### COVID-19 Contract Totals as of 7/8/2020: \$3,364,480.09



### Project Roomkey Cost as of 7/1/2020: \$1,200,000

#### Terminated 73 Rooms as of 7/1/2020

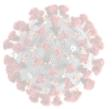
- 27 Coast
- 46 Inland

#### Retain 38 Rooms 7/1/2020 - 7/15/2020

- 7 Coast
- 31 Inland







#### Great Plates Delivered 7/7/20 Daily Stats Update

Applications	
Eligible	342
Denied	126
Total	468
New Apps Since 7/1/20	11
Restaurants	5
Sent to Restaurant to date	342
Current Active	306
Cucina Verona	99
Ukiah Brewing Company	82
Wild Fish	51
Mendocino Café/Flow	50
Eggheads	24
Persons Not Covered	0
	3
Estimated Individuals Served	
Through 7/7/20	340
Estimated Meals per day starting	
7/8/20	765
Estimated Meals Through 7/7/20	38,722
43 A 40	



# Great Plates Delivered 5/11/2020 - 7/6/2020

Number of Food Providers: **5** Number of Participants: **299** Number of Meals Delivered: **37,977** Average Number of Meals Served Weekly: **5,236** 




Contract Amount 🛛 📕 Total Billed P-S 🖉 Total Rema



52,855 COVID-19 Hours Worked 1/1/2020-7/6/2020 (404 Employees)

> 2,711 5,382 44,761 • OT • CTO • Regular



Department	Regular	OT	СТО	Total
Agriculture	135	1.5	7	142
Air Quality	48	-	1	49
Alternate Defender	11	15		11
Animal Care	13	-	2	13
AODP	1,111	85		1,111
Assessor Clerk Recorder	965	18	12	995
Auditor	8	15	-	8
Cannabis	275	2	105	380
Central Services	494	25	56	575
Child Support Services	2,674	28	72	2,774
County Counsel	1,428	15	230	1,658
County Executive Office	3,153	100	1,616	4,869
Facilities and Fleet	1,730	57	15	1,802
Human Resources	2,384	-	401	2,786
Information Services	938	17	54	1,009
Juvenile Hall	5	-	2	5
Library	2,594	63	63	2,719
Mental Health	650	29	13	692
Museum	70	8	-	78
Planning and Building	1,548	20	268	1,836
Probation	1,331	26	95	1,452
Public Defender	461	-	14	475
Public Health	13,139	1,013	1,109	15,261
Retirement	30	-	2	30
Risk Management	172		47	219
Sheriff	5,375	1,103	722	7,199
Social Services	3,382	206	480	4,068
Treasurer-Tax Collector	637	-	4	640
Totals	44,761	2,711	5,382	52,855

Departments	Regular	OT	СТО	Total
Agriculture	0.26%	0.00%	0.01%	0.27%
Air Quality	0.09%	0.00%	0.00%	0.09%
Alternate Defender	0.02%	0.00%	0.00%	0.02%
Animal Care	0.03%	0.00%	0.00%	0.03%
AODP	2.10%	0.00%	0.00%	2.10%
Assessor Clerk Recorder	1.83%	0.03%	0.02%	1.88%
Auditor	0.02%	0.00%	0.00%	0.02%
Cannabis .	0.52%	0.00%	0.20%	0.72%
Central Services	0.93%	0.05%	0.11%	1.09%
Child Support Services	5.06%	0.05%	0.14%	5.25%
County Counsel	2.70%	0.00%	0.44%	3.14%
County Executive Office	5.97%	0.19%	3.06%	9.21%
Facilities and Fleet	3.27%	0.11%	0.03%	3.41%
Human Resources	4.51%	0.00%	0.76%	5.27%
Information Services	1.78%	0.03%	0.10%	1.91%
Juvenile Hall	0.01%	0.00%	0.00%	0.01%
Library	4.91%	0.12%	0.12%	5.15%
Mental Health	1.23%	0.06%	0.02%	1.31%
Museum	0.13%	0.02%	0.00%	0.15%
Planning and Building	2.93%	0.04%	0.51%	3.47%
Probation	2.52%	0.05%	0.18%	2.75%
Public Defender	0.87%	0.00%	0.03%	0.90%
Public Health	24.86%	1.92%	2.10%	28.87%
Retirement	0.06%	0.00%	0.00%	0.06%
Risk Management	0.33%	0.00%	0.09%	0.41%
Sheriff	10.17%	2.09%	1.37%	13.62%
Social Services	6.40%	0.39%	0.91%	7.70%
Treasurer-Tax Collector	1.20%	0.00%	0.01%	1.21%
Totals	84.69%	5.13%	10.18%	100%

### COVID-19 Paid Leave 4/1/2020 - 6/27/2020

Emergency Paid Sick Leave (EPSL) for Employee Personal Use Only:		
Currently on sick leave		1
Returned to work from sick leave		14
Total employees		4

#### FMLA/EPSL for Child Care Reasons:


Total leave hours:

Active Users

Total Users

Continuous leave	11
Intermittent leave	15
Returned from FMLA	34
Total employees	60


639



1213	Sec.
- <b>B</b>	
200	
<b>1</b>	
Sale	and the second
100	12 200
-	61 dis

## Zoom Year-to-Date Usage 1/1/2020-7/1/2020

Meetings Held	Weblr
3764	53
,357 Meeting Minutes	131
20,238 Participants	



10,276.83



## Total obligated from FEMA & CDAA To Date \$1,267,090

**Projects:** 

- -Emergency Medical Care (Whitmore Lane)
- -Great Plates Delivered
- -Emergency Protective Measures
- -Non-congregate Sheltering







## • Realignment Update

## **CARES** Update

